Wards Bodelwyddan to Llandrillo

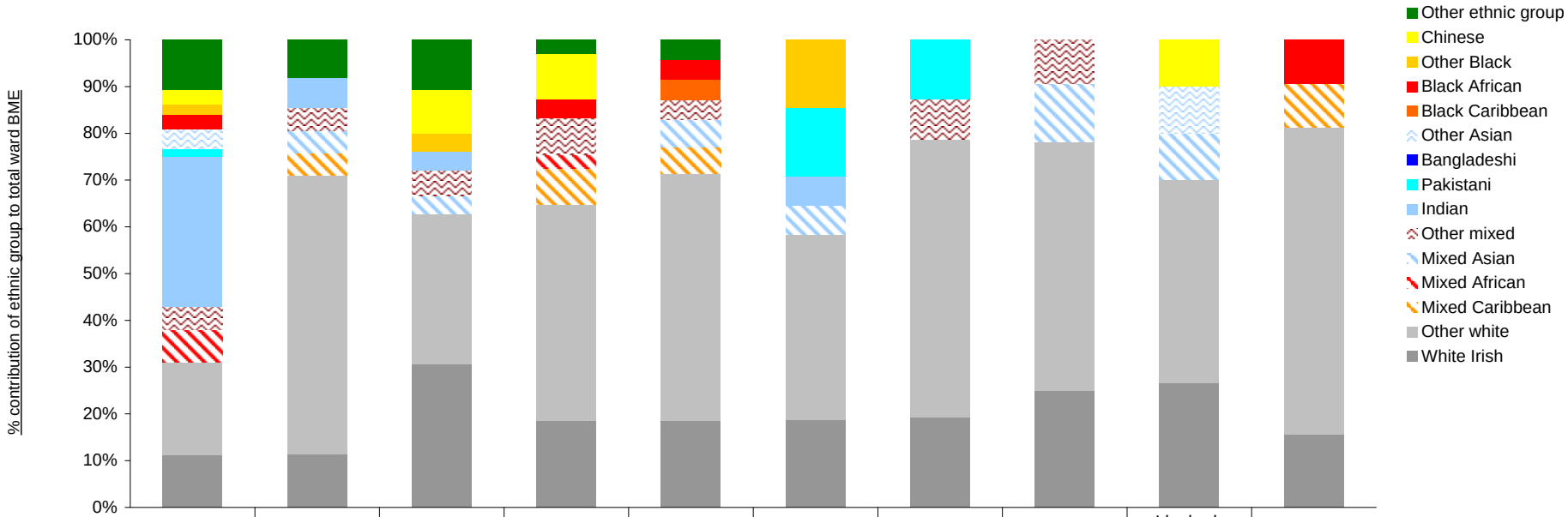

	Bodelwyddan	Corwen	Denbigh Central	Denbigh Lower	Denbigh Upper/Henllan	Dyserth	Efenechtyd	Llanarmon-yn-Ial/Llandegla	Llanbedr Dyffryn Clwyd/Llangyn	Llandrillo
Other ethnic group	11%	8%	11%	3%	4%					
Chinese	3%		9%	10%					10%	
Other Black	2%		4%			15%				
Black African	3%			4%	4%					9%
Black Caribbean					4%					
Other Asian	4%								10%	
Bangladeshi										
Pakistani	2%					15%	13%			
Indian	32%	6%	4%			6%				
Other mixed	5%	5%	5%	8%	4%		9%	9%		
Mixed Asian		5%	4%		6%	6%		13%	10%	
Mixed African	7%			3%						
Mixed Caribbean		5%		8%	6%					9%

Wards Llandyrnog to Rhuddlan

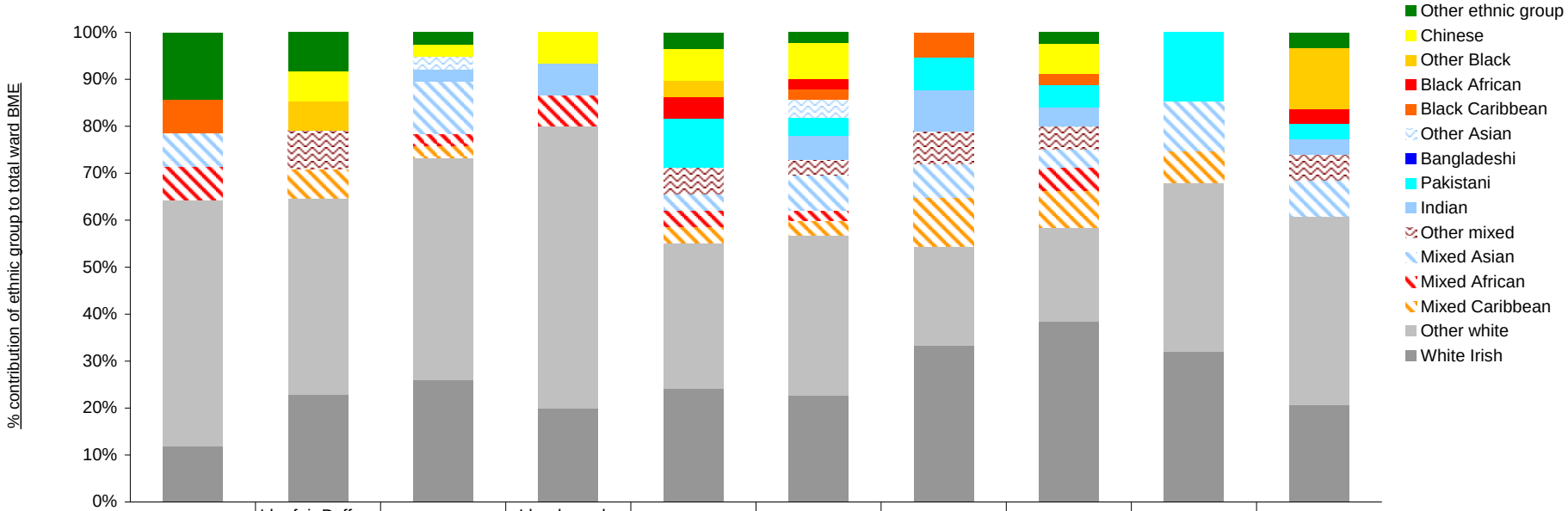

	Llandyrnog	Llanfair Dyffryn Clwyd/Gwyddelwern	Llangollen	Llanrhaeadr-yng-Nghinmeirch	Prestatyn Central	Prestatyn East	Prestatyn Meliden	Prestatyn North	Prestatyn South West	Rhuddlan
Other ethnic group	14%	8%	3%		3%	2%		2%		3%
Chinese		6%	3%	7%	7%	8%		6%		
Other Black		6%			3%					13%
Black African					5%	2%				3%
Black Caribbean	7%					2%	5%	2%		
Other Asian			3%			4%				
Bangladeshi										
Pakistani					10%	4%	7%	5%	15%	3%
Indian			3%	7%		5%	9%	4%		3%
Other mixed		8%			6%	3%	7%	5%		5%
Mixed Asian	7%		11%		3%	8%	7%	4%	11%	8%
Mixed African	7%		3%	7%	3%	2%		5%		
Mixed Caribbean		6%	3%		3%	3%	11%	8%	7%	

Wards Rhyl East to Tremeirchion

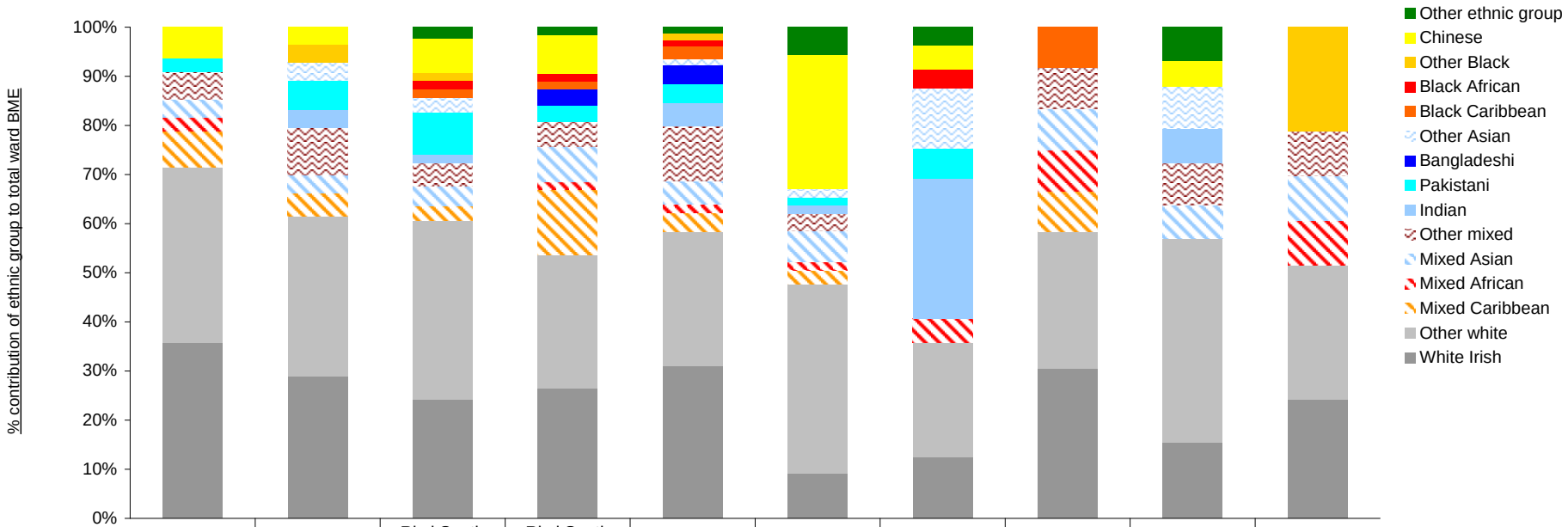

	Rhyl East	Rhyl South	Rhyl South East	Rhyl South West	Rhyl West	Ruthin	St. Asaph East	St. Asaph West	Trefnant	Tremeirchion
Other ethnic group			2%	2%	1%	6%	4%		7%	
Chinese	6%	4%	7%	8%		27%	5%		5%	
Other Black		4%	2%		1%					21%
Black African			2%	2%	1%		4%			
Black Caribbean			2%	2%	3%			8%		
Other Asian		4%	3%		1%	2%	12%		9%	
Bangladeshi				3%	4%					
Pakistani	3%	6%	9%	3%	4%	2%	6%			
Indian		4%	2%		5%	2%	28%		7%	
Other mixed	6%	10%	5%	5%	11%	3%		8%	9%	9%
Mixed Asian	4%	4%	4%	7%	5%	6%		8%	7%	9%
Mixed African	3%			2%	2%	2%	5%	8%		9%
Mixed Caribbean	7%	5%	3%	13%	4%	3%		8%		