Wards Abergele Pensarn to Crwst

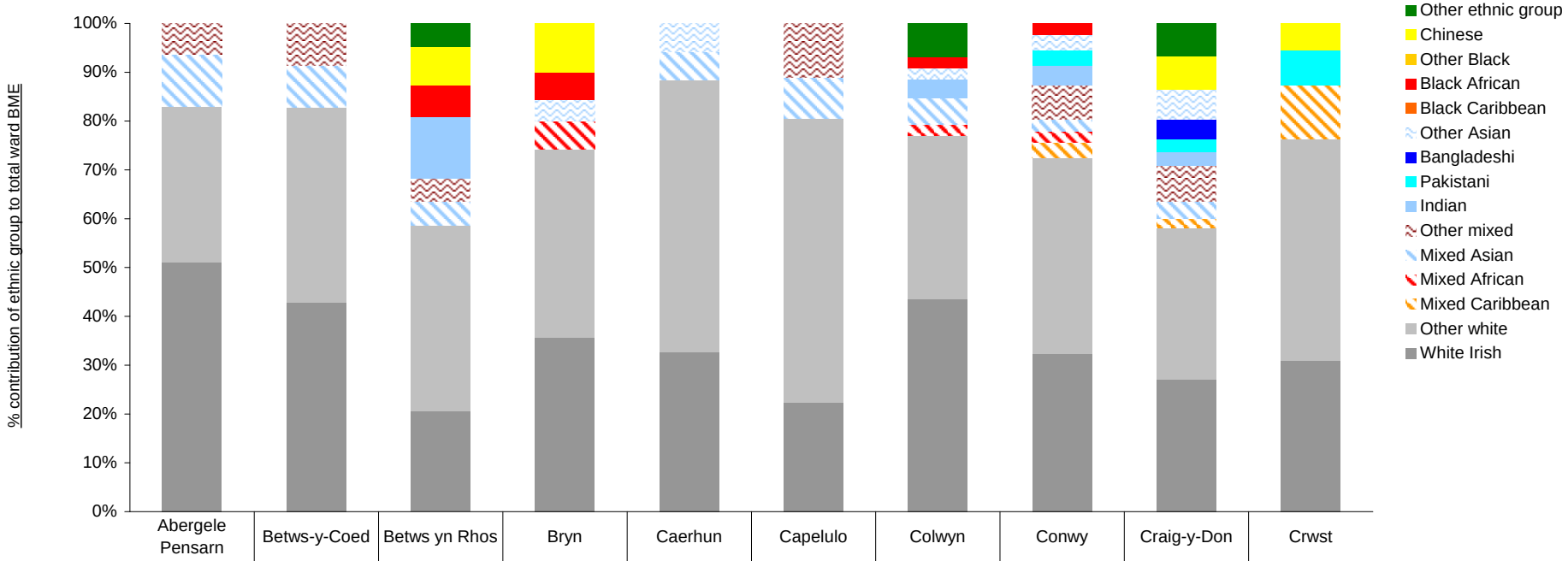

	Abergele Pensarn	Betws-y-Coed	Betws yn Rhos	Bryn	Caerhun	Capelulo	Colwyn	Conwy	Craig-y-Don	Crwst
Other ethnic group			5%				7%		7%	
Chinese			8%	10%					7%	5%
Other Black										
Black African			6%	6%			2%	2%		
Black Caribbean										
Other Asian				4%	6%		2%	3%	6%	
Bangladeshi									4%	
Pakistani								3%	3%	7%
Indian			13%				4%	4%	3%	
Other mixed	6%	9%	5%			11%		7%	7%	
Mixed Asian	11%	9%	5%		6%	8%	5%	2%	3%	
Mixed African				6%			2%	2%		
Mixed Caribbean								3%	2%	11%

Wards Deganwy to Llandrillo yn Rhos

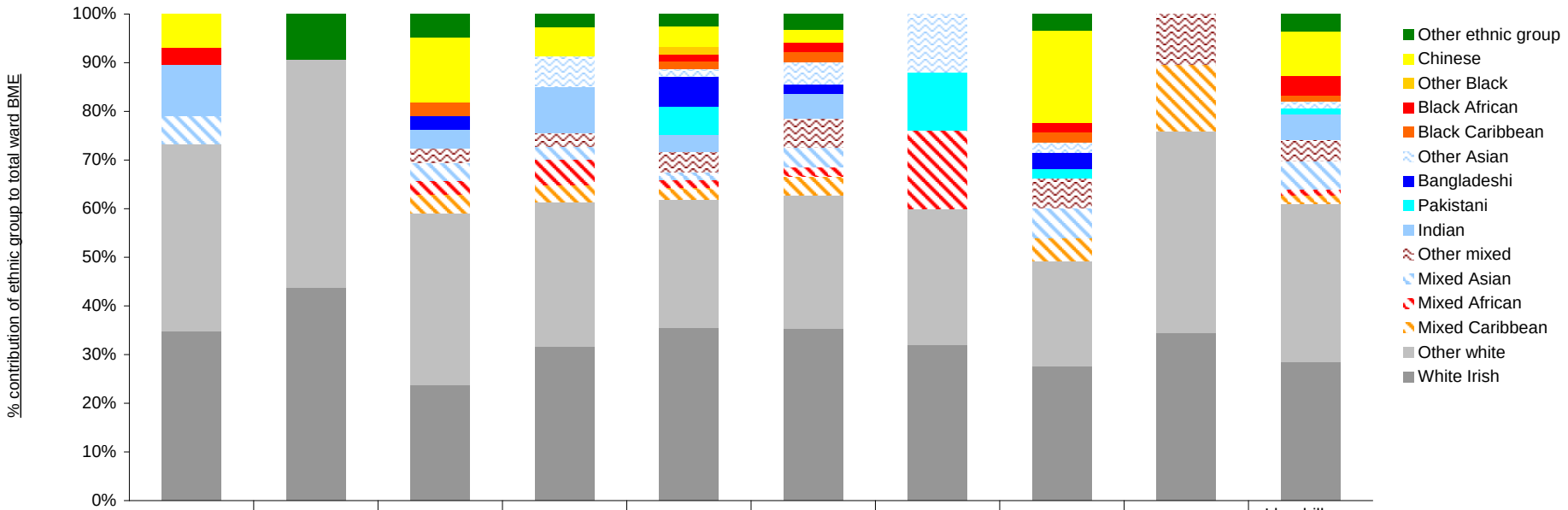

	Deganwy	Eglwysbach	Eirias	Gele	Glyn	Gogarth	Gower	Kinmel Bay	Llanddulas	Llandrillo yn Rhos
Other ethnic group		9%	5%	3%	3%	3%		3%		4%
Chinese	7%		13%	6%	4%	3%		19%		9%
Other Black					2%					
Black African	3%				2%	2%		2%		4%
Black Caribbean			3%		2%	2%		2%		1%
Other Asian				6%	2%	5%	12%	2%		1%
Bangladeshi			3%		6%	2%		3%		
Pakistani					6%		12%	2%		1%
Indian	10%		4%	10%	4%	5%				5%
Other mixed			3%	3%	4%	6%		6%	10%	4%
Mixed Asian	6%		4%	3%	2%	4%		6%		6%
Mixed African			3%	5%	2%	2%	16%			1%
Mixed Caribbean			4%	4%	3%	4%		5%	14%	2%

Wards Llangernyw to Penrhyn

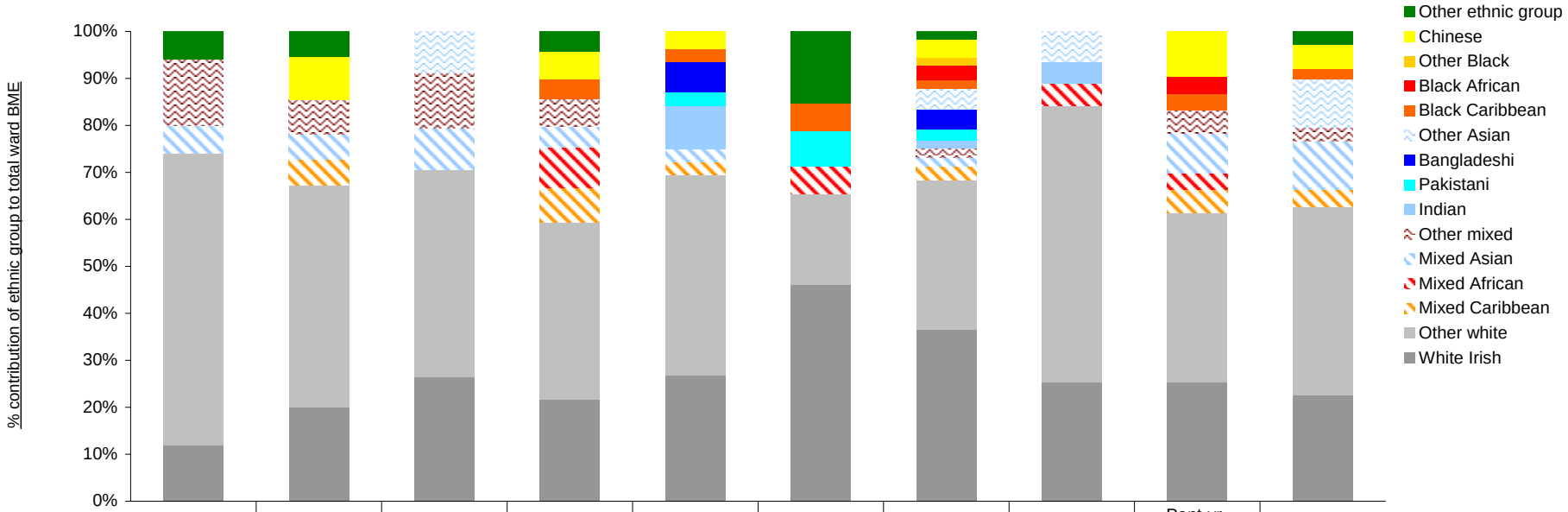

	Llangernyw	Llansanffraid	Llansannan	Llysfaen	Marl	Mochdre	Mostyn	Pandy	Pant-yr-afon/Penmaenan	Penrhyn
Other ethnic group	6%	5%		4%		15%	2%			3%
Chinese		9%		6%	4%		4%		10%	5%
Other Black							2%			
Black African							3%		4%	
Black Caribbean				4%	3%	6%	2%		4%	2%
Other Asian			9%				4%	6%		10%
Bangladeshi					6%		4%			
Pakistani					3%	8%	2%			
Indian					9%		2%	5%		
Other mixed	14%	7%	12%	6%			2%		5%	3%
Mixed Asian	6%	5%	9%	4%	3%		2%		8%	10%
Mixed African				9%		6%		5%	4%	
Mixed Caribbean		5%		7%	3%		3%		5%	4%

Wards Pensarn to Uwchaled

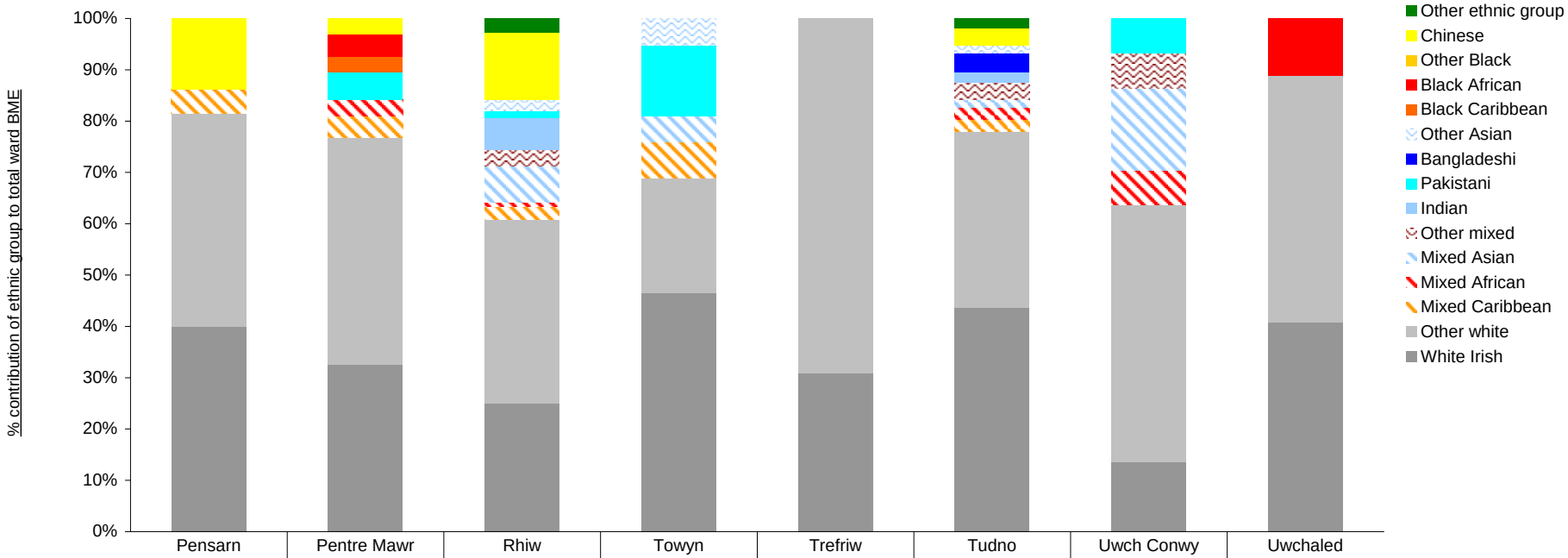

	Pensarn	Pentre Mawr	Rhiw	Towyn	Trefriw	Tudno	Uwch Conwy	Uwchaled
Other ethnic group			3%			2%		
Chinese	13%	3%	13%			3%		
Other Black								
Black African		4%						11%
Black Caribbean		3%						
Other Asian			2%	5%		1%		
Bangladeshi						4%		
Pakistani		5%	1%	14%			7%	
Indian			6%			2%		
Other mixed			3%			3%	7%	
Mixed Asian			7%	5%		1%	16%	
Mixed African		3%	1%			2%	7%	
Mixed Caribbean	4%	4%	3%	7%		2%		